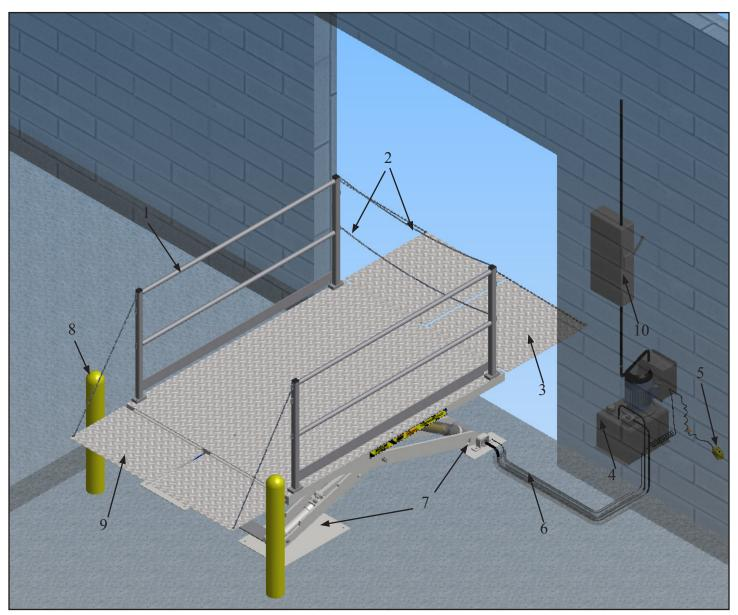


Application: (F) Surface Installation - Dock Lift - End Installed With An Approach Ramp



- 1. Removable guard rails
- 2. Access chains (two, upper and lower)
- 3. Approach Ramp
- 4. Remote power unit
- 5. Push button control on 10 ft. of cord
- 6. Hydraulic & electrical lines in conduit
- 7. Wear plates and retaining cradles
- 8. Bollards (by others)
- 9. Bridge plate(s)
- 10. Electrical disconnect (by others)

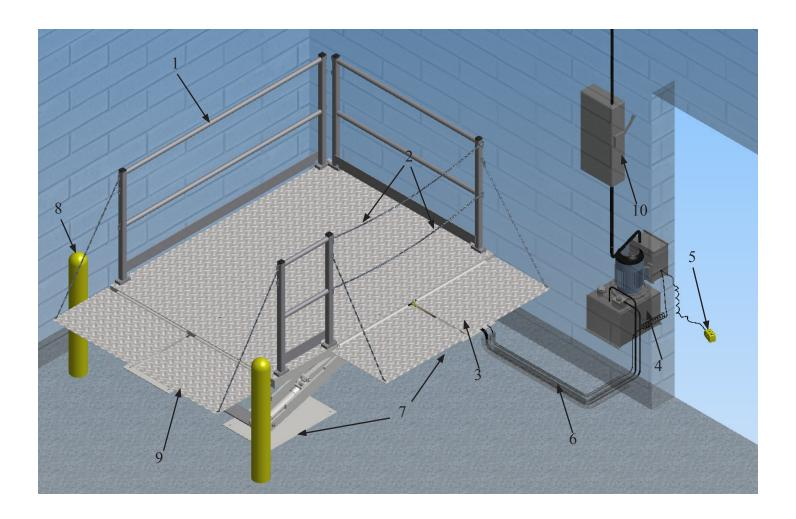
Notice: The above is a generic application depiction drawing with generic bills of materials. Not for construction or building purposes. Not all of the components listed are included or provided by the factory. Consult factory for specific job drawings and component requirements.

PENTALIFT EQUIPMENT CORPORATION P O Box 1510 Buffalo NY U.S.A. 14240-1510 Phone (519) 763-3625 Fax (519) 763

P O Box 1510 Buffalo NY U.S.A. 14240-1510 P O Box 1060 Guelph ON Canada N1H 6N1 Website: www.pentalift.com



Application: (G) Surface Installation - Dock Lift - Side Installed - Permits Unobstructed Traffic Through Door



- 1. Removable guard rails
- 2. Access chains (two, upper and lower)
- 3. Approach Ramp
- 4. Remote power unit
- 5. Push button control on 10 ft. of cord
- 6. Hydraulic& electrical line(s) in conduit
- 7. Wear plates and retaining cradles
- 8. Bollards (by others)
- 9. Bridge plate(s)
- 10. Electrical disconnect (by others)

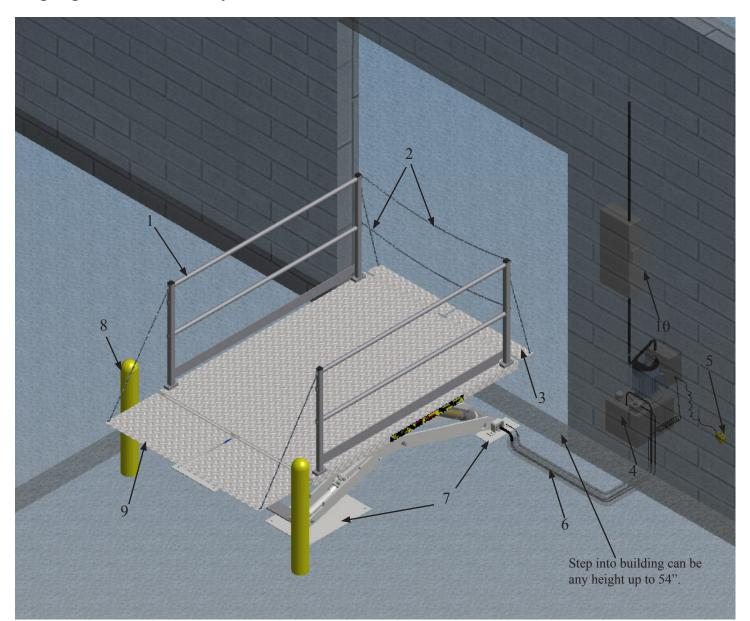
Notice: The above is a generic application depiction drawing with generic bills of materials. Not for construction or building purposes. Not all of the components listed are included or provided by the factory. Consult factory for specific job drawings and component requirements.

PENTALIFT EQUIPMENT CORPORATION P O Box 1510 Buffalo NY U.S.A. 14240-1510 Phone (519) 763-3625 Fax (519) 763

P O Box 1510 Buffalo NY U.S.A. 14240-1510 P O Box 1060 Guelph ON Canada N1H 6N1 Website: www.pentalift.com



Application: (H) Surface Installation - Dock Lift - End Installed With "Curb" Or Step Up Into The Facility



- 1. Removable guard rails
- 2. Access chains (two, upper and lower)
- 3. Approach Ramp
- 4. Remote power unit
- 5. Push button control on 10 ft. of cord
- 6. Hydraulic & electrical lines in conduit(s)
- 7. Wear plates and retaining cradles
- 8. Bollards (by others)
- 9. Bridge plate(s)
- 10. Electrical disconnect (by others)

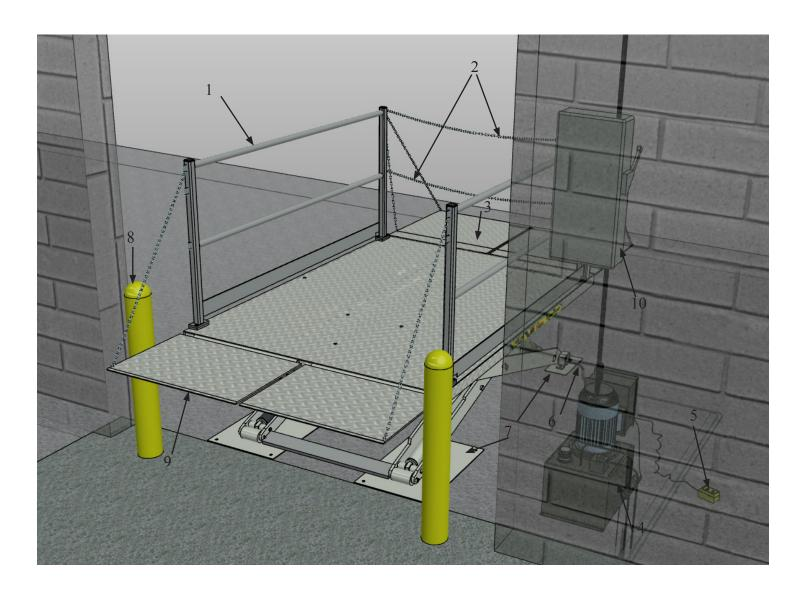
Notice: The above is a generic application depiction drawing with generic bills of materials. Not for construction or building purposes. Not all of the components listed are included or provided by the factory. Consult factory for specific job drawings and component requirements.

PENTALIFT EQUIPMENT CORPORATION

P O Box 1510 Buffalo NY U.S.A. 14240-1510 P O Box 1060 Guelph ON Canada N1H 6N1 Website: www.pentalift.com



Application: (I) Interior Surface Installation - Dock Lift - End Installed With An Approach Ramp



- 1. Removable guard rails
- 2. Access chains (two, upper and lower)
- 3. Approach Ramp
- 4. Remote power unit
- 5. Push button control on 10 ft. of cord
- 6. Hydraulic & electrical lines
- 7. Wear plates and retaining cradles
- 8. Bollards (by others)
- 9. Bridge plate(s)
- 10. Electrical disconnect (by others)

Notice: The above is a generic application depiction drawing with generic bills of materials. Not for construction or building purposes. Not all of the components listed are included or provided by the factory. Consult factory for specific job drawings and component requirements.

PENTALIFT EQUIPMENT CORPORATION P O Box 1510 Buffalo NY U.S.A. 14240-1510 Phone (519) 763-3625 Fax (519) 763

P O Box 1510 Buffalo NY U.S.A. 14240-1510 P O Box 1060 Guelph ON Canada N1H 6N1 Website: www.pentalift.com